Microscope Digital Camera



OLYMPUS EP50

Wireless Digital Imaging

Engaging, Collaborative Education





Flexible Classroom for the Digital Age



Adding wireless (WLAN) capabilities to a science classroom enables students to work together in an interactive way. The flexibility offered by wireless connectivity improves efficiency, helping educators save time and reduce costs.

Every microscope equipped with a WLAN-enabled EP50 camera becomes a wireless imaging system. Connect through the camera's

WLAN signal* and stream 5-megapixel images and Full HD videos to mobile devices or WLAN-enabled PCs and laptops.

Installing the camera is easy. Its stand-alone functionality is enabled by onboard imaging software, making additional PC equipment unnecessary.

 * A USB WLAN adaptor is required to operate the camera in wireless mode. This WLAN adaptor is not included with the standard EP50 package. Please contact your local sales representative.

Inspiring Enthusiasm

The free EPview app makes it easy to connect wirelessly to the EP50 camera.* Educational activities are enhanced by the easy-to-navigate interface and the crisp images shared among students on their mobile devices.

Engaging Lectures

Use the HDMI port to connect the camera to monitors, and projectors to display live or previously captured images.

OLYMPUS EP50

Interactive Learning

Wirelessly stream images and video to enable collaboration and interactive learning between students and educators.*

Improved Learning Process

Onboard imaging software with full stand-alone capabilities enables users to display live images directly on a Full HD monitor and store data on an SD card without additional hardware.

3 Control Options

The camera can be controlled with OSD (On-Screen Display) software using a monitor and mouse, or with the EPview app for mobile devices and EPview software for PCs and laptops with Windows operating systems. All three options provide controls for image acquisition and display, basic measurements, annotation, and sharing functionality.









Inspiring Enthusiasm

With its USB WLAN adaptor, the EP50 camera can create its own wireless network, but it can also be integrated into LAN networks using its USB-to-Ethernet adaptor. Entire classrooms can easily connect to the camera using the free EPview app for mobile devices and software for Windows operating systems. The simple and intuitive user interface enables students and teachers to easily capture, process, and store sample images.

Interactive Learning

Teachers and students can directly access live microscope images, making the classroom a truly interactive space. Images can be shared with the entire class, enabling open discussion between students and educators based on live examples. Simultaneous direct output of WLAN and HDMI is available.





Engaging Lectures

The camera easily connects to a monitor or projector so that teachers can support their lectures with live images or videos. The EP50 camera transforms the microscopy classroom from an individual experience into an engaging group activity.

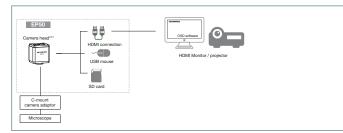
Improved Learning Process

Display live images directly on a Full HD monitor using the HDMI output with no additional hardware required. The onboard interface enables users to control the camera through its simple on-screen icons only a monitor and mouse are required. Image and movie files can be stored on an SD card for sharing and further investigation.

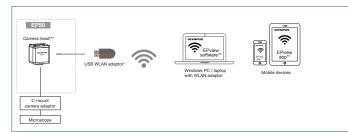


EP50 CAMERA SYSTEM DIAGRAMS

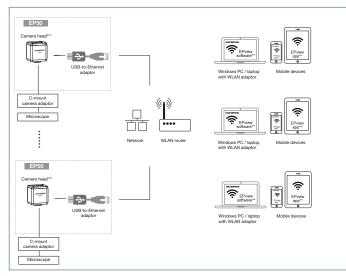
Stand-Alone Configuration



WLAN Configuration



Digital Classroom Configuration



* The USB WLAN adaptor is an optional accessory of the EP50 camera.

** EPview is available for iOS, Android, and Windows operating systems. *** USB connection for USB mouse, USB WLAN adaptor*, and USB-to-Ethernet adaptor only.

**** The frame rate may be lower depending on the available network infrastructure capabilities/performance.

***** The wireless connection stability and reliability can be compromised by existing environmental radio interference and/or the condition of users' mobile devices.

EP50 CAMERA SPECIFICATIONS

Image Sensor	Color CMOS
Sensor Size	1/1.8 inch (7.140 mm × 4.980 mm)
Resolution (Max.)	2592 × 1944 pixels (Snapshot only)
	1920 × 1080 pixels (HDMI, WLAN, on PC)
Pixel Size	2.4 × 2.4 μm
A/D Converter (Bit Depth)	8 bits
Exposure Times	1 ms – 918 ms
Live Frame Rates	Up to 30 fps (on PC, 1920 × 1080 pixels)
	Up to 60 fps (HDMI Output, 1920 × 1080 pixels)
	Up to 25 fps (WLAN Output, 1920 × 1080 pixels)****
Data Transfer	HDMI, WLAN (using the WLAN adaptor), Ethernet (using
	the USB-to-Ethernet adaptor)
Annotation Functions	Text, Arrow, Rectangle, Circle
	Line: Length measurement
Measurement Functions	Parallel lines
	Circle: Diameter, area, perimeter measurement
	Angle: Angle measurement
	Rectangle: Area, perimeter measurement
	Polygon: Area, perimeter measurement
	Point: Coordinates, number
	Scale bar
Remarks PC Control	Supported Mobile Device OS: EPView is available for
	iOS 11 and later Android 5.1 and later
	Download on the App Store Google Play
	是我们是 是好这里
	Supported number of connections to one camera: 6*****
	WLAN adaptor not included. Please contact your local
	sales representative.
	Microsoft Windows 10 (32 bit/64 bit)
	Microsoft Windows 8/8.1 (32 bit/64 bit)
	Microsoft Windows 7 (32 bit/64 bit)
Dimensions (W \times D \times H)	
Weight	78 mm × 65 mm × 88 mm (3.08 in. × 2.56 in. × 3.47 in. Approx. 470 g (1.04 lb)

Microsoft and Windows are registered trademarks of Microsoft Corporation in the United States and/or other countries.

SD is a trademark of SD-3C, LLC.

IOS is a trademark or registered trademark of Cisco in the U.S. and other countries and is used under license.

Android is a trademark of Google LLC.

The terms HDMI, HDMI High-Definition Multimedia Interface, and the HDMI Logo are trademarks or registered trademarks of HDMI Licensing Administrator, Inc. in the United States and other countries.

• EVIDENT CORPORATION is ISO9001 certified.

All company and product names are registered trademarks and/or trademarks of their respective owners.
Images on the PC monitors are simulated.
Specifications and appearances are subject to change without any notice or obligation on the part of the manufacturer.



EvidentScientific.com

EVIDENT CORPORATION